

### Research Paper

www.questjournals.org

# "An Empirical Study on Employee Engagement And it's Effect on Employees' Motivation in Vadodara."

### Ms. Archana Mishra

Maharaja SayajiraoUniversity of Vadodara (Gujarat) India

ABSTRACT: This research aims to investigate Employee Engagement And its Effect on Employees' Motivation. A total of 131 questionnaires were used to collect information from the respondents. The idea of employee engagement has now increased considerably more significantly since numerous drivers group., which influences employee inspiration and prosperity in the work environment. The proposed study will zero in on the impression of employees towards the Employee Engagement Exercises did by Vadodara. This exploration paper recommends successful approaches to improve profitability in employees' inspiration by applying better techniques for employee engagement. In this exploration work, 131 no's examples have been taken from the area of Vadodara. In this examination work, the rate of technology has been utilized for investigation.

**KEYWORDS**: EmployeeEngagement, Employees'Motivation, productivity, Workplace, Employees, Employers.

Received 08 December, 2020; Accepted 24 December, 2020 © The author(s) 2020. Published with open access at www.questjournals.org

### I. INTRODUCTION

Employee engagement shows the level of how much an employee is included, enabled, inspired, and submitted towards his work and association. A drew an employee knows about the business setting and functions as a colleague to improve the exhibition of the occupation to support the association. Drawn in employees are worried about the eventual fate of the association and are eager to contribute optional endeavors for the association. Subsequently, employee engagement decides the relationship of an individual with the association. Engagement – the degree to which individuals esteem, appreciate, and have faith in what they do. to contend today, organizations need to prevail upon the psyches and hearts of the employee such that prompts the additional customary exertion. Employee engagement is the eagerness of employees to "go the additional mile" to accomplish the hierarchical vision. According to IES (institute of employment studies) "employee engagement is a positive attitude held by the employee towards the organization and its values".



### **Effects of employee engagement:**

• Employee engagement directly affects employee profitability. Drawn in employees perform better and useful for the association.

• Employee engagement affects the motivational degree of employees. Drawn in employees prepared to assume greater liability, lively, and motivating.

### II. LITERATUREREVIEW

"The more you contemplate your subject, the more effectively you'll deal with your assessment issue." Everything begins with writing a survey". A great deal is being stated, considered, and investigated on Employee Engagement over the past which gives us profound knowledge and a reasonable point of view about its crucial function in an employee's life. An endeavor has been made through the writing survey to make a base for the exploration and build up a superior comprehension of the point. Following are a portion of the exploration surveys-

Employee Engagement is an individual's authority over the obligations between her/his work environment, family, companions, and self. Employee Engagement is an issue for people, however for employees, businesses, the market, the state, and society all in all. Employee Engagement is an individual duty regarding appropriate planning of a time limit between one's expert life and individual life. Progression in innovation has raised desires for the two employees and managers in accomplishing objectives, destinations, and fulfilling frequently preposterous time constraints that lead to expanded tension on different employees inside the association which is numerous a period unavoidable. This may influence employees' wellbeing, bringing about higher non-attendance, lower efficiency, and higher turnover rates if not controlled at a person's end. Family and work are the two most significant assets of an employee's life. When there is a contention among Family and work, it will in general damage both the employee and its association.

The utilization of data and correspondence advances (ICTs) should be useful for employee engagement since it expands the adaptability of employees, permitting them to finish work in a non-workplace, along these lines, encouraging social and family needs. Notwithstanding, the outcomes show that ICTs have solid negative effects on employee engagement since they obscure the limit between work and life. For this situation, the expanded adaptability and capacity to invest more energy with loved ones is foreshadowed by the way that, even though employees may invest additional time with loved ones, ICTs become a block for the employees to isolate work from these events. Today ICTs is the essential medium through which correspondence happens. There is a desire from employees and managers that their boss' employees utilize these advancements to work outside of work hours. Even though ICTs can give expanded adaptability and profitability to help the employee's motivation to the workplace, singular employees and work requests decide the penetrability of ICTs inside their life limit.

Kahn (1990), in his much-cited paper: "Psychological conditions of personal engagement and disengagement at work" characterized an employee's "personal engagement" as "the harnessing of organization members" selves to their work roles; in engagement, people employ and express themselves physically, cognitively, and emotionally during role performances" (p. 694). He further clarified "physical engagement" as to accomplish her/his undertakings and obligations the genuine work exhausted by an employee. "Psychological commitment" portrayed as worker's data and thought of the working environment. "Enthusiastic engagement" is separated as an employee's points of view and kind gestures for her/his working conditions and business. "points of view and kind gestures for her/his working conditions and business. Kahn (1990) in like manner conjectured the two fundamental pieces of occupation engagement: thought and absorption.

In later years, Rothbard (2001), interpreted these components: "attention as cognitive availability and the amount of time one spends thinking about a role" while "absorption means being engrossed in a role and refers to the intensity of ones focus on the role, in other words, attention could be defined as an invisible, material resource that a person can allocate and absorption defined as a thing that implies intrinsic motivation in a role"

Harter et al. (2002), conducted a meta-analysis of 7,939 people on employee engagement held at the Gallup Organization and proposed employee engagement at the business unit level. Defined employee engagement as an. "individual's involvement and satisfaction with as well as enthusiasm for work" (Harter et al., 2002, p. 4177). This definition modified how engagement had been recently seen by estimating engagement at the specialty unit level and upgraded the possibilities of a person's fulfillment. This article turned into the main widely scattered distribution to underwrite employee engagement-benefit linkage, which went about as an impetus for quick expansion of interest in the kindness of employee engagement development.

**Schaufeli et al., (2004)**, led an investigation to dissect the impact of occupation requests and occupation assets on Employee engagement. An example of 1698 - protection, word related wellbeing and security administration, annuity reserve Organization, and home consideration establishment employees were taken as respondents. The examination affirmed that: (1) work engagement and burnout are adversely related; (2) work requests and absence of occupation assets, anticipate burnout, while accessible employment assets foresee work engagement; (3) connection between work assets and turnover aim intervened by work engagement.

<sup>\*</sup>Corresponding Author: Ms. Archana Mishra 23 | Page

**Woodruffe** (2006), argued that employee engagement depends on the satisfaction of employee's needs by their employers. These needs could be categorized as role engagement, job satisfaction, and compensation package. Also, he recommended that horizontal and vertical communication is a key aspect of employee engagement.

Kular et al. (2008) explored five key areas:
What does 'employee engagement' mean?
How would engagement be able to be overseen?
What are the outcomes of engagement for associations?
How does engagement identify with other individual qualities?
How is engagement identified with employee voice and portrayal?

**James, McKechnie, and Swanberg (2011)** proposed an investigation on 6406049 retail employees for estimating the effect of manager uphold, acknowledgment, vocation advancement, and job clearness on employee engagement. The exploration discoveries inferred that advancement and advancement are the main precursors for engagement of more youthful employees and more established employees, manager backing, and acknowledgment are the main forerunners for engagement. Additionally, it sorted out that Employees arriving at their retirement age are more connected with than more youthful ones.

Brad Shuck, Thomas G. Reio JR, and Tonette S. Rocco led an examination which was distributed online on 04 October 2011. This correlational investigation on 283 analyzed the connections between work fit, emotional duty, mental atmosphere, and employee engagement, and the needy factors, optional exertion, and turnover aim. A Web-based overview battery of six scales was managed to heterogeneous inspecting of associations from the administration, innovation, medical care, retail, banking, non-benefit, and neighborliness fields. Speculations were tried through correlational and progressive relapse investigative systems. Occupation fit, full of feeling duty, and mental atmosphere were all altogether identified with employee engagement, while employee engagement was essentially identified with both optional exertion and aim to turnover. For the optional exertion model, the progressive relapse examination results proposed that the employees who detailed encountering a positive mental atmosphere were bound to report more elevated levels of optional exertion. Concerning the expectation to turnover model, the progressive relapse investigation results uncovered that full of feeling responsibility and employee engagement anticipated lower levels of employees' goal to turnover. The mix of indicators showed solid impacts in that the free factors in each model anticipated at any rate of 38.0% of the fluctuation in the needy variable. Suggestions for human asset advancement examination and practice are featured as conceivable vital influence focuses on making conditions that encourage the improvement of employee engagement as a method for improving hierarchical execution.

According to Gallup, there are three types of people. Engaged employees who are builders, want to know the desired expectations for their role so that they can meet and exceed them. Not-engaged employees tend to concentrate on tasks rather than the goals and outcomes they are expected to accomplish. The actively disengaged employees are cave dwellers who are "Consistently against Virtually Everything". They are just not happy at work; they are busy acting out their unhappiness.

Alan M. Saks, directed an examination to test a model of the precursors and results of work and association engagements dependent on the social trade hypothesis. An overview was finished by 102 employees working in an assortment of occupations and associations. The normal age was 34 and 60% were female. Members had been in their present place of employment for a normal of four years, in their association a normal of five years, and had on normal 12 years of work insight. The study included proportions of work and association engagement just as the precursors and results of the engagement. Results show that there is a significant distinction between work and association engagements and that apparent hierarchical help predicts both work and association engagement; work attributes foresee work engagement, and procedural equity predicts association engagement.

**J., Anitha, International Journal of Productivity and Performance Management-** The reason for the paper was to distinguish the critical determinants of employee engagement. It likewise contemplates the effect of employee engagement on employee execution. A causal report was done to consider the effect of connections. An overview poll was created and approved by utilizing pilot information. Basic arbitrary inspecting was utilized to choose the employees from the center and lower administrative levels from little scope associations. A sum of 700 surveys was disseminated and 383 substantial reactions were gathered. Relapse and basic condition displaying were utilized to Foresee and gauge connections. It was discovered that all the recognized elements were indicators of employee engagement, notwithstanding, the factors that had a significant effect were the workplace and group and colleague relationship. Employee engagement significantly affected employee execution.

### III. OBJECTIVE

- 1. To study the view of employees for employee engagement exercises in the association.
- 2. To recognize the job and effect of authoritative culture in driving employee engagement exercises.
- 3. To distinguish the engagement exercises that inspire the employees.
- 4. To give important proposals to improve the fulfillment level of employees.

#### IV. RESEARCHMETHODOLOGY

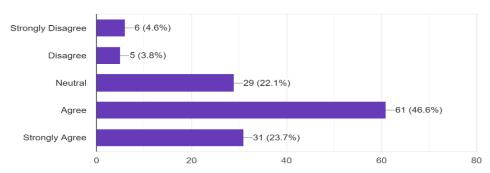
- Research Design- Information assortment is through Diaries, Distributions, Articles, Exploration papers, Sites, and so on.
- **Sources of Data collection-** Primary Data (Questionnaire), Secondary Data (Journals, Publications, Articles, Research papers, Websites, etc.)
- **Respondents-** MNC's inVadodara,Gujarat.
- Sample Size-131
- **Testing-** PercentageMethod
- **Type of Study-** Descriptive Research based on primarydata.
- **Methodology-**An online study was created through Google structure and was coursed among the MNC employees (About MNC center point districts of Vadodara i.e-through web-based media like Whatsapp, Linkedin, Facebook, and so on Measurable examination was directed utilizing Microsoft Dominate.
- **Limitations** The size of the case of the current examination is little in nature. The time factor in the social event the responses would be a limiting variable. As the data may be assembled through the review there may be a probability that employees may not relentless intending to the requests. It is difficult to discern whether willing respondents are truly assigned. The employee has no ideal occasion to answer my review because of the over-trouble on his work.

### V. ANALYSIS

### A.EmployeeEngagement: FIGURE – 1 PORTRAYS THE EMPLOYEES FEEL LIVELY AT WORK.



131 responses



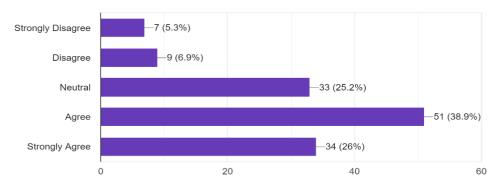
**Interpretation:**31(23.7%) respondents strongly agree that they feel lively at work .61(46.6%) respondents agree with this assertion. This shows that representatives feel vigorous at work all the time.3 (2.33%) respondents strongly disagree and 5(3.88%) disagree with the assertion. There were29(22.48%) respondents who neither agree nor disagree and strongly disagree with the assertion.

<sup>\*</sup>Corresponding Author: Ms. Archana Mishra 25 | Page

# FIGURE-2 PRESENTS INFORMATION PRESENTSON OCCUPATIONS MOVING THE REPRESENTATIVES WORK.

### 2. Occupation is moving.

131 responses

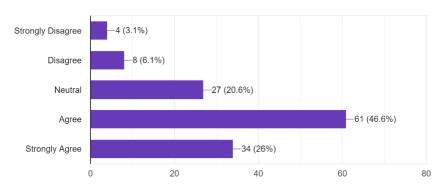


**Interpretation:** 34(26%)respondents strongly agree that they were occupation is moving. 51(38.9%) respondents agree with this assertion. This shows those representatives move to work. There were 33(25.2%)respondents impartial to these statements.9(6.9%) respondents disagree with this assertion. There were 7(5.3%) respondents who strongly disagree.

FIGURE -3 REPRESENTS THE SATISFACTION AFTER FINISHING THE WORK. AFTER COMPLETING THE WORK.

3. Feeling of satisfaction after finishing the work.

131 responses



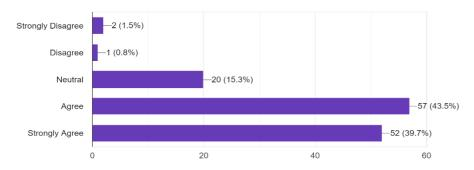
**Interpretation:** Understanding: From the above table it very well may be said that out of 131 representatives, 34(26%) of representatives are working in a feeling of satisfaction in the wake of finishing the work are strongly agree and staying 61 (46%) are agree. This shows that more representatives are finishing the work and There were 27(20%) respondents unbiased to these statements.5(4%) respondents disagree with this assertion. There were 4(3%) respondents who strongly disagree.

<sup>\*</sup>Corresponding Author: Ms. Archana Mishra 26 | Page

### FIGURE -4 REPRESENTS THE EAGERNESS TO ACKNOWLEDGE A WIDE RANGE OFDEMANDS AT WORK.

4. Eagerness to acknowledge a wide range of challenges at work.

131 responses

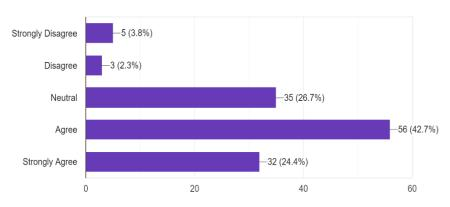


**Interpretation:** Understanding: 52(39.7%) respondents strongly agree that they have the eagerness to acknowledge a wide range of demands at work done by any of the representatives is valued and perceived on time at Vadodara.57(43.5%) respondents agree to this assertion. This show agrees that the Great work done by any of the representatives is valued and perceived on time at Vadodara. There were 20(15.3%) respondents impartial to these statements.1(0.8%) respondents who disagreed with these assertions. There were 2(1.5%) respondents who strongly disagree with this assertion.

### FIGURE -5 REPRESENTS THE SOLID FEELING OF BELONGINGNESS WITH ORGANISATION.

5. Solid feeling of belongingness with the organization.

131 responses

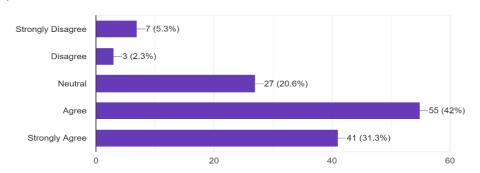


**Interpretation:** 32(24.4%) respondents strongly agree that they were a solid feeling of belongingness with the organization .work has not hampered because of the inaccessibility of resources.56(42.7%) respondents agree with this assertion. work has not hampered because of the inaccessibility of assets. There were 35(26.7%) respondents unbiased to these statements.3(2.3%) respondents who disagreed with these assertions. There were 5(3.8%) respondents who strongly disagree with this assertion.

<sup>\*</sup>Corresponding Author: Ms. Archana Mishra 27 | Page

#### FIGURE-6 REPRESENTS THE WORRIED ABOUT THE PICTURE OF THE ORGANIZATION.

6. Worried about the picture of the organization. 131 responses

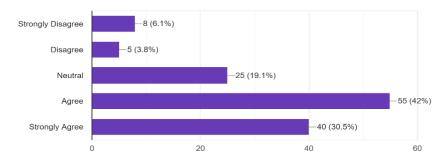


**Interpretation:** 41(31.3%) respondents strongly agree that workers are worried about the picture of the organization and likewise representatives have a task. I get appropriate consideration, care for it.55(42%) respondents agree with this assertion. This show agrees that workers assume an important function in an organization. There were 27(20.6%) respondents nonpartisan to these assertions. There were 3(2.3%) respondents who disagreed and 7(5.3%) respondents strongly disagree with these assertions.

### **B.** Supervisor Support:

### FIGURE -7 REPRESENTS THE SUPERVISOR EMPOWER ON PERFORMING ADMIRABLY.

7. Supervisor energizes on performing admirably. 131 responses



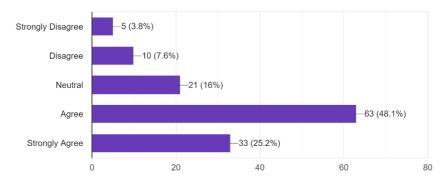
**Interpretation:**40(30.5%) respondents strongly agree that the supervisor supports performing admirably We are having forums to communicate our thoughts and suppositions, which are appropriately recorded, and whenever discovered achievable, it gets executed. I get appropriate consideration, care for it.55(42%) respondents agree with this assertion. This show agrees that We are having forums to communicate our thoughts and suppositions, which are appropriately recorded, and whenever discovered achievable, it gets actualized. There were 26(19%) respondents impartial to these assertions. There were 5(3.8%) respondents who disagreed with these assertions. There were 8(6.1%) respondents who strongly disagree with this assertion.

<sup>\*</sup>Corresponding Author: Ms. Archana Mishra 28 | Page

### FIGURE -8 REPRESENTS THE SUPERVISOR APPROACHES SUBORDINATES WITH DEFERENCE.

 ${\bf 8.\ Supervisor\ approaches\ subordinates\ with\ deference.}$ 

131 responses

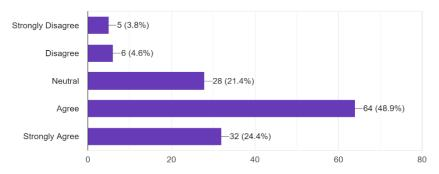


**Interpretation:** Interpretation:33(26%) respondents strongly agree that supervisor approaches subordinates with the deference they When I share my own accomplishments/achievements/issues with my partner/superior, I get appropriate consideration, care for it.63(48%) respondents agree with this assertion. This show agrees that when I share my own accomplishments/achievements/issues with my associate/superior, I get appropriate consideration, care for it. There were 18(14%) respondents nonpartisan to these assertions. 5(4%) respondents disagreed with these assertions. There were 33(26%) respondents who strongly disagree with this assertion.

FIGURE -9 REPRESENTS THE SUPERVISOR KEEPS THE REPRESENTATIVES' All AROUND INFORMED ABOUT WHAT IS HAPPENING IN THE ORGANIZATION.

9. Supervisor keeps the representatives all around informed about what is happening in the organization.

131 responses

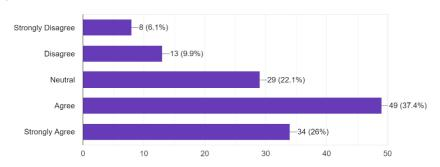


**Interpretation:**32(24%) respondents strongly agree that supervisor keeps the employees well informed about what is going on in the organization they When supervisor share what is going on in the organization.61(46%) respondents disagreed that My colleagues and myself are aware of highlighting the process of the quality issues. (process, document, product, etc.) I receive proper attention, care for it. 5(3.79%) strongly disagree with this statement. This show agrees My colleagues and myself are aware ofthe highlighting process of the quality issues. (process, document, product, etc.) There were 28(21%) respondents neutral to these statements.

<sup>\*</sup>Corresponding Author: Ms. Archana Mishra 29 | Page

# FIGURE -10 REPRESENTS THE SUPERVISOR EMPOWERS REPRESENTATIVE PROFESSION IMPROVEMENT.

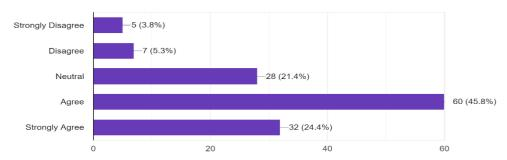




**Interpretation:** 34(26%) respondents strongly agree that the supervisor enables worker business headway. We are having forums to convey our musings and feelings, which are properly recorded, and at whatever point is found conceivably, it gets completed. I get real thought, care for it.49(37.4%) respondents agree with this declaration. This show agrees that We are having forums to impart our contemplations and evaluations, which are suitably recorded, and at whatever point found feasible, it gets realized. There were 29(22.21%) respondents objective to these declarations. There were 13(9.9%) respondents who disagreed with these affirmations. There were 8(6.1%) respondents who strongly disagree with this affirmation.

### FIGURE -11 REPRESENTS THE SUPERVISOR PERCEIVES THE POTENTIAL AMONGREPRESENTATIVES.

11. Supervisor perceives the potential among representatives.

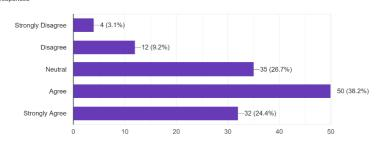


**Interpretation:** 32(24.4%) respondents relentlessly agree I have a helpful conversation with my supervisor concerning my progress during the last appraisal cycle. I get a veritable idea, care for it. 60(45.8%) respondents agree with this announcement. I have a beneficial conversation with my chief concerning my movement during the last evaluation cycle. There were 28(21.4%) respondents impartial to these assertions. There were 7(5.3%) respondents who change from these certifications. There were 5(3.8%) Strongly Disagree with these assertions.

<sup>\*</sup>Corresponding Author: Ms. Archana Mishra 30 | Page

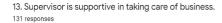
### FIGURE -12 REPRESENTS THE POSITIVE INPUT ON THE PERFORMANCE OF REPRESENTATIVES' BY A SUPERVISOR WITH NO INCLINATION.

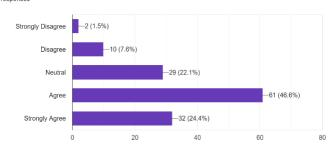
12. Positive input on the performance of representatives' by a supervisor with no inclination.



**Interpretation:** 32(24.4%) respondents strongly agree that positive criticism on the performance of representatives by supervisors with no inclination will assist me with developing inside Vadodara. I get appropriate consideration, care for it.50(38.2%) respondents agree with this assertion. That positive criticism on the performance of workers by supervisors with no predisposition will assist me with developing inside Vadodara. There were 35(26.7%) respondents impartial to these assertions. There were 12(9.2%) respondents who disagreed with these assertions. There were 4(3.1%) Strongly Disagree with these assertions.

### FIGURE -13 REPRESENTS THE SUPERVISOR IS SUPPORTIVE IN TAKING CARE OF BUSINESS.



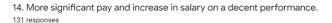


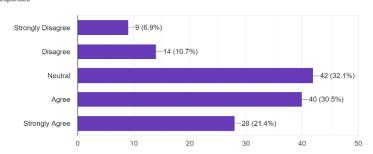
**Interpretation:**32(24.4%) respondents strongly agree that the supervisor is supportive in putting everything in order by the board has given me opportunities to update my aptitudes through various planning during the latest one year. I get fitting thought, care for it.61(46.6%) respondents agree with this statement. The organization has given me opportunities to update my capacities through various planning during the latest year. There were 29(22.1%) respondents objective to these affirmations. There were 10(7.6%) respondents who disagreed with these statements. There were 2(1.5%) strongly disagree with these affirmations.

<sup>\*</sup>Corresponding Author: Ms. Archana Mishra 31 | Page

### C. Prize and Acknowledgment:

### FIGURE -14 REPRESENTS THE MORE SIGNIFICANT PAY AND INCREASE IN SALARY ON A DECENT PERFORMANCE.

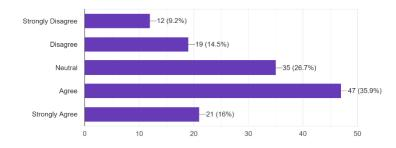




**Interpretation:** 28(21.4%) respondents strongly agree that a more significant pay and salary increase on a decent performance of Good work done by any of the representatives are valued and perceived on time at Vadodara. 40(30.5%) respondents agree with this assertion. This show agrees that the Great work done by any of the representatives is valued and perceived on time at Vadodara. There were 42(32.1%) respondents nonpartisan to these assertions. 14(10.7%) respondents disagreed with these assertions. There were 9(6.9%) respondents who strongly disagree with this assertion.

FIGURE -15 REPRESENTS THE HAPPY WITH THE REWARD/TIP/AWARD IN THE ORGANIZATION.





**Interpretation:** 21(16%) respondents strongly agree that happy with the reward/tip/reward, the Great work is done by any of the representatives are fulfilled and perceived on time at Vadodara. 47(35%) respondents agree with this assertion. This show agrees that the Great work done by any of the representatives is happy with the reward/tip/prize on time at Vadodara. There were 32(24%) respondents impartial to these assertions. 19(14%) respondents disagreed with these assertions. There were 12(9%) respondents who strongly disagree with this assertion.

<sup>\*</sup>Corresponding Author: Ms. Archana Mishra 32 | Page

# FIGURE -16 REPRESENTS THE FULFILLMENT WITH STANDARD AND METHODICAL MONETARY STRATEGIES CONCERNING INCREASE AND OTHER MONEY-RELATED ADVANTAGES.

16. Fulfillment with standard and methodical monetary strategies concerning increase and other money-related advantages.

131 responses

Strongly Disagree —12 (9.2%)

Disagree —17 (13%)

Neutral —35 (26.7%)

Agree —47 (35.9%)

Strongly Agree —21 (16%)

20

30

40

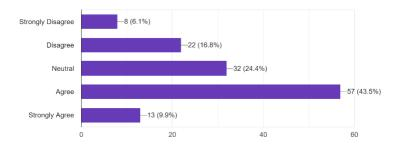
50

**Interpretation:** From the above table it very well may be said that out of 131 representatives, 21(16%) respondents strongly agree that fulfillment with the ordinary and deliberate money-related arrangements for the addition and other financial advantages. 47(35.9%) respondents agree with this assertion. There were 35(26.7%) respondents nonpartisan to these statements.17(13%) respondents who disagreed with these assertions. There were 12(9.2%) respondents who strongly disagree with this assertion.

10

# FIGURE -17 REPRESENTS THE HAPPY WITH SPECIAL OPPORTUNITIES IN THE ORGANISATIONS.





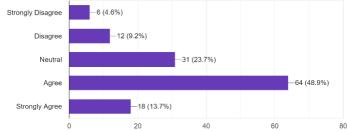
**Interpretation:** From the above table it tends to be said that out of 131 workers, 13(9.9%) respondents strongly agree that happy with special opportunities in the organizations. 57(43.5%) respondents agree with this assertion. There were 32(24.4%) respondents nonpartisan to these statements. 22(16.8%) respondents who disagreed with these assertions. There were 8(6.1%) respondents who strongly disagree with this assertion.

<sup>\*</sup>Corresponding Author: Ms. Archana Mishra 33 | Page

### FIGURE -18 REPRESENTS THE FULFILLMENT WITH ACKNOWLEDGMENT OF GOOD PERFORMANCE.

18. Fulfillment with acknowledgment of good performance.

.



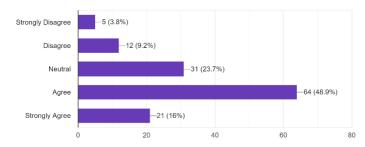
**Interpretation:**From the above table it tends to be said that out of 134 representatives,18(14%) respondents strongly agree that fulfillment with acknowledgment on great performance.64(50%) respondents agree to this assertion. There were 31(24%) respondents unbiased to these statements.9(7%) respondents who disagreed with these assertions. There were 6(5%) respondents who strongly disagree with this assertion.

### D. Organisational cultural:

# FIGURE -19 REPRESENTS THE CURRENT ORGANISATION'S OBJECTIVES AND TARGETS GIVE SIGNIFICANT HEADING TO ME.

19. This current organization's objectives and targets give significant heading to me.

131 responses

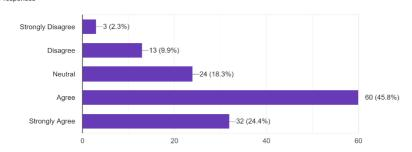


**Interpretation:** From the above mentioned, it tends to be said that out of 131 workers, 21(16%) respondents strongly agree with this current organization's objectives and targets give important course to me. 64(48.9%) respondents agree with this assertion. There were 31(23.7%) respondents impartial to these statements.12(9.2%) respondents who disagreed with these assertions. There were 5(3.8%) respondents who strongly disagree with this assertion.

<sup>\*</sup>Corresponding Author: Ms. Archana Mishra 34 | Page

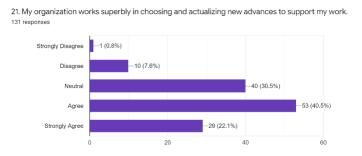
# FIGURE -20 REPRESENTS I FEEL A SOLID ASSOCIATION WITH THIS CURRENT ORGANIZATION'S BRAND AND CULTURE .

20. I feel a solid association with this current organization's brand and culture.



**Interpretation:** From the above table it very well may be said that out of 131 workers, 32(24.4%) respondents strongly agree that I feel a solid association with this current organization's brand and culture.60(45.8%) respondents agree with this assertion. There were 24(18.3%) respondents nonpartisan to these statements.13(9.9%) respondents who disagreed with these assertions. 3(2.3%) respondents strongly disagree with this assertion.

FIGURE -21 REPRESENTS MY ORGANIZATION WORKS SUPERBLY IN CHOOSING AND ACTUALIZING NEW ADVANCES TO SUPPORT MY WORK.

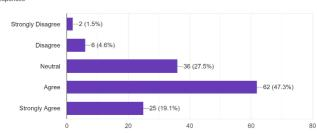


**Interpretation:** From the abovementioned, it very well may be said that out of 131 representatives, 29(22.1%) respondents strongly agree that I feel a solid association with this current organization's brand and culture.53(40.5%) respondents agree with this assertion. There were 40(30.5%) respondents impartial to these statements.10(7.6%) respondents who disagreed with these assertions. There were 1(0.8%) respondents who strongly disagree with this assertion.

<sup>\*</sup>Corresponding Author: Ms. Archana Mishra 35 | Page

# FIGURE -22 REPRESENTS THE ORGANISATION'S TECHNIQUE DRIVES OUR ARRANGEMENTS AND WHAT WE DO.





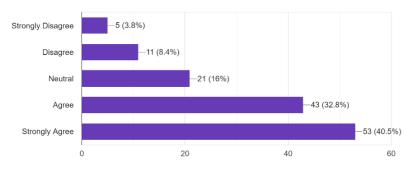
**Interpretation:**From the above table it tends to be said that out of 131 employees, 25(19.1%) respondents strongly agree that the organization's methodology drives our arrangements and what we do.62(47.3%) respondents agree with this assertion. There were 36(27.5%) respondents impartial to these statements.6(4.6%) respondents who disagreed with these assertions. There were 2(1.5%) respondents who strongly disagree with this assertion.

### E. Health and Safety:

# FIGURE -23 REPRESENTS THE HEALTH AND SAFETY IS A WELLBEING AND SECURITY IS THE FIRST CONCERN INSIDE MY ORGANISATION.

23. Wellbeing and security is the first concern inside my organization.

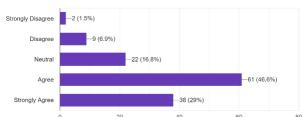
131 responses



**Interpretation:** From the above table it can be said that out of 131 employees, 53(40.5%) respondents strongly agree that health and safety is a top priority within my organization.43(32.8%) respondents agree with this statement. There were 21(16%) respondents neutral to these statements.11(8.4%) respondents who disagreed with these statements. There were 5(3.8%) respondents who strongly disagree with this statement.

FIGURE -24 REPRESENTS THE FORMAL SECURITY REVIEWS AT ORDINARY STRETCHES ARE A NORMAL PIECE OF OUR ORGANISATION.



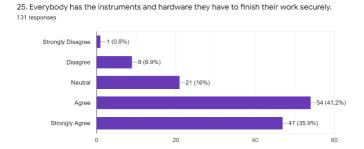


Interpretation: From the above table it can be said that out of 134 employees, 38(30%) respondents strongly

<sup>\*</sup>Corresponding Author: Ms. Archana Mishra 36 | Page

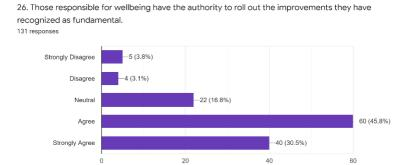
agree that health and safety is a top priority within my organization.61(47%) respondents agree with this statement. There were 22(16.8%) respondents neutral to these statements.9(6.9%) respondents who disagreed with these statements. There were 2(1.5%) respondents who strongly disagree with this statement.

FIGURE -25 REPRESENTS EVERYBODY HAS THE INSTRUMENTS AND HARDWARE THEY HAVE TO FINISH THEIR WORK SECURELY.



**Interpretation:** From the above table it can be said that out of 131 employees, 47(35.9%) respondents strongly agree that everyone has the tools and equipment they need to complete their work safely.54(41.2%) respondents agree with this statement. There were 21(16%) respondents neutral to these statements.9(6.9%) respondents who disagreed with these statements. There were 1(0.8%) respondents who strongly disagree with this statement.

FIGURE -26 REPRESENTS THOSE IN CHARGE OF SAFETY HAVE THE AUTHORITY TO MAKE THE CHANGES THEY HAVE IDENTIFIED AS NECESSARY.



**Interpretation:** From the above table it very well may be said that out of 131 representatives, 40(30.5%) respondents strongly agree that those responsible for security have the authority to roll out the improvements they have distinguished as important.60(45.8%) respondents agree with this assertion. There were 22(16.8%) respondents unbiased to these statements.4(3.1%) respondents who disagreed with these assertions. There were 5(3.8%) respondents who strongly disagree with this assertion.

### VI. FINDINGS

To Discoveries, the information feature certain qualities and shortcomings of the Employee Engagement in Vadodara Area, and employees know about their job and notable about their obligations. Nonetheless, there is a need to put forth somewhat more attempts to those employees who are not locked in. This can be conceivable by keeping them including in different exercises separated from their normal work. One of the main factors that add to employee motivation and better execution is the way regularly their diligent effort is perceived.

### VII. CONCLUSION

To Close, Result shows that the referenced employee engagement effect influences the motivation and execution of the employee area. A few elements impact employee motivation in the association yet these investigations consider employee engagement as it were. Employee engagement assumes a significant part in accomplishing an authoritative goal, building compelling groups, sound relational connections among associates and supervisors, and a decent workplace in the association which improves employee motivation and prompts

<sup>\*</sup>Corresponding Author: Ms. Archana Mishra 37 | Page

better hierarchical execution. Employee engagement should be a nonstop cycle of learning, improvement, estimation, and activity. We would consequently presume that raising and keeping up employee engagement lies in the possession of an association and requires an ideal mix of time, exertion, responsibility, and venture to make an effective undertaking.

#### REFERENCES

### Webliography:

- www.eprints.kingston.ac.uk
- www.shodhganga.com
- www.insyncsurveys.com.au,Melboume,Australia.
- www.custominsight.com
- www.article.economictimes.indiatimes.com
- www.hewitt.com.
- www.google.com
- www.scribd.com
- www.wikipedia.com
- https://www.emerald.com/insight/content/doi/10.1108/IJPPM-01-2013-0008/full/html#loginreload
- https://www.sciencedirect.com/science/article/pii/S1877042814030845
- https://news.gallup.com/businessjournal/24472/whos-driving-innovation-your-company.aspx
- iosrjournals.org/iosr-jbm/papers/IESMCRC/Volume 1/41.47.www.iosrjournals.org

### Books/Journals/Articles/Newspaper/Magazines/Research Papers:

- [1]. Adelina Broadridge and Ruth Simpson (2011), 25 Years On Reflecting on the Past and Looking to the Future in Gender and Management Research, British Journal of Management, Vol. 22,470–483.
- [2]. Alan M. Saks (Joseph L. Rotman School of Management, Centre for Industrial Relations and Human Resources, University of Toronto, Toronto, Canada).
- [3]. Brad Shuck1, Thomas G. Reio, Jr, Employee Engagement and Well-Being.
- [4]. BVIMSR's Journal of Management Research 60 Vol. 7 Issue 1: April: 2015
- [5]. Gallup (2006), 'Gallup study: engaged employees inspire company innovation: national survey finds that passionate workers are most likely to drive organizations forward', The Gallup Management Journal.
- [6]. Gemma Robertson-Smith and Carl Markwick, Employee Engagement A review of current thinking, Institute for Employment Studies,
- [7]. Harter, J. K., Schmidt, F. L., & Hayes, T. L. (2002). Business- the unit-level relationship between employee satisfaction, employee engagement, and business outcomes: a meta-analysis. Journal of applied psychology, 87(2), 268.increase engagement. Reflections on employee engagement, 8-10.
- [8]. ISBN978-1-85184-421-0.
- [9]. J., Anitha, International Journal of Productivity and Performance Management, 63(3), 308-323, Emerald Group PublishingLimited.
- [10]. James, J. B., McKechnie, S., &Swanberg, J. (2011). Predicting employee engagement.
- [11]. K Ashwathappa, Human Resource Management, Chap. 10 Employee Engagement & Empowerment, 8th edition, Mc Graw Hill Education, pg. no.372.
- [12]. Kahn, W. A. (1990). Psychological conditions of personal engagement and disengagement at work. Academy of Management Journal, 33(4), 692-724.doi: 10.2307/256287.
- [13]. Kimball, Nink. How to Improve Employee Motivation, Commitment, Productivity, Well-being and Safety, Corrections Today, 2006; 68:3. Brad Federman, Employee Engagement, Jossey-Bass ISBN:978-0-470-38815-0.
- [14]. Moderation Model and Implications for Practice, Volume: 21 issue: 1, page(s):43-58.
- [15]. Robert Knight. A study of employee engagement at Topaz's south Dublin region servicestations.
- [16]. Rothbard, N. P. (2001). Enriching or depleting? The dynamics of engagement in work and family roles. Administrative Science Quarterly, 46(4),655-684.
- [17]. Sandeep Kular, Mark Gatenby, Chris Rees, Emma Soane, Katie Truss, Employee Engagement: A Literature Review, ISBN No. 1-872058-39-6/978-1-872058-39- 9/9781872058399 Kingston Business School, KingstonUniversity.
- [18]. Schaufeli, W. B., & Bakker, A. B. (2004). Job demands, job resources, and their relationship with burnout and engagement: A multi-sample study. Journal of Organizational Behaviour, 25(3),293-315.
- [19]. Woodruffle,C.(2006).From,,Whatever"to,,MyPleasure":Howcanemployers increase engagement. Reflections on employee engagement, 8-10.