Quest Journals Journal of Electronics and Communication Engineering Research Volume 6 ~ Issue 2 (2020) pp: 12-19 ISSN(Online) : 2321-5941 www.questjournals.org

**Research Paper** 



# **Tuning of PIDPSS employing Firefly Photinus Algorithm**

M G Suresh Kumar<sup>\*</sup>, C A Babu

Electrical Engineering division School of Engineering, Cusat, Kochi-22, Kerala, India

**Abstract:** Power systems are operating at their peak transmission capacity due to increased power consumption and stable operation of such systems are of high concern. As the system complexity increases the operating points change with small disturbances itself. Low frequency rotor oscillations associated with the disturbances limit the power transfer capacity of the system. To increase these limits and to stabilise generator operations Power System Stabilizers are employed. Proportional Integral plus Derivative Type Power System Stabilizers (PIDPSS) are highly effective in attenuating rotor oscillations. Fixed parameter PIDPSS is sufficient for stabilizing the power system when its state is close to the equilibrium. But to ensure wide region of stability the parameters of the stabilizers are to be tuned tracking the changes in the operating point. Recent studies suggest Firefly Algorithm as an effective method for such tuning considering its simple implementation. But there is a serious drawback of getting trapped into local optima with conventional firefly algorithm. This paper suggests Firefly Photinus Algorithm (FPA) as a modification to firefly algorithm to rectify the above issue. Mate list mechanism and time dependent absorption parameter are the modifications incorporated in the algorithm so that a balance between exploration and exploitation is achieved. The effectiveness of this modified algorithm, FPA is tested with SMIB power systems for tuning PIDPSS. FPA was found more effective in enhancing the stability limits.

**Keywords:** Single Machine Infinite Bus, Power System Stabilizer, Firefly Algorithm, Mate list, absorption parameter.

*Received 16 October, 2020; Accepted 31 October, 2020* © *The author(s) 2020. Published with open access at <u>www.questjournals.org</u>* 

### I. INTRODUCTION

Power grids are compelled to operate at peak transmission capacities due to increasing consumption day by day. The system complexity is also increasing with increased power consumption. Hence stable operation of power systems is becoming more and more challenging [1,2]. The operating point of the system will change even with small disturbances causing instability to the system and hence stabilization techniques are required to be employed. Asynchronous oscillations induced into the rotor is the major reason for instability [3,4]. To ensure stability these oscillations must be damped, and Power System Stabilizers are employed for this purpose [5,6]. In the power industries PIDPSS with fixed parameters are used commonly [7].

PIDPSS with fixed parameters are sufficient in stabilising systems When state is close to the equilibrium [8]. But when the system state changes widely, stabilization become tedious. To provide wide range of stability, the stabilizer parameters are to be adjusted according to the changes in operating point. Various studies are available in this direction. Particle Swarm Algorithm (PSA) [9], fuzzy logic tuning [10-14], adaptive fuzzy [15,16], fuzzy gravitational search algorithm [17], neuro-fuzzy [18-20], Artificial Bee Colony (ABC) algorithm [21] are different methods suggested by various researchers for tuning PSS increasing stability limits of power systems. Firefly algorithm is found as a better choice in this regard as reported in [22]. It is found effective in optimizing the parameters of stabilizers for a wide range of operation but with a drawback of getting trapped in local optima biased on the selection of initial population. A modification of firefly algorithm was proposed by Waleed Alomoush et al [23] to overcome this difficulty as Firefly Photinus Algorithm (FFA).

This paper attempts to customize FPA for tuning PIDPSS. Here the firefly algorithm is modified incorporating a mate list mechanism to widen the exploration and introducing time varying absorption to enhance the exploitation. The modified algorithm is tested with Single Machine Infinite Bus (SMIB) power system undergoing symmetrical line fault. The formulation of the modified algorithm is briefly described in

section 2. Details of the system under study is described in section 3. Section 4 is devoted to the results and analysis. The conclusion is given in section 5.

### **II. FIREFLY PHOTINUS ALGORITHM**

Firefly Algorithm is a Swarm Intelligence (SI) method developed by Yang [24, 25]. The algorithm is based on the flashing patterns and behaviour of fireflies. The most distinctive features of the Firefly algorithm include discovering the mechanism, the social behaviour of fireflies and communication. Following assumptions taken for the development of the algorithm.

1. Fireflies will be attracted to other fireflies without considering their sex.

2. The attraction of each firefly to other increases based on the brightness of second one but decreases with the distance between them. The less bright firefly will move toward the brighter one. If there is no brighter one than a firefly, it will move randomly.

3. The brightness of a firefly is determined by the objective function. Then the fireflies are moved to new positions in the direction of brighter firefly via the function  $exp^{-\gamma r}$ 

The attractiveness of fireflies is updated by following equation.

$$x_i^{t+1} = x_i^t + \beta exp^{-\gamma r_{ij}^2} \left( x_i^t - x_i^t \right) + \alpha_t \epsilon_t \tag{1}$$

Form the Equation 1 it is evident that there are two types of movements for each firefly. One is due to attraction of the brighter firefly provided by the second term of the equation and a random move represented by the third term. The step size is controlled by the parameter  $\alpha_t$  and  $\epsilon_t$  is representing a random vector. Firefly coefficients  $\beta$  and  $\gamma$  are decided based on the implementation. The distance between any two fireflies  $x_i$  and  $x_j$  is calculated by Equation 2.

$$r_{ij} = \sqrt{\sum_{m=1}^{D} (x_{i,m} - x_{j,m})^2}$$
(2)

When  $\gamma \rightarrow 0$  the firefly algorithm can be viewed as same as standard particle swarm optimisation algorithm. The pseudo code for the algorithm is given in shown in Figure 1. Various works are available in literature showing the effectiveness of firefly algorithm in optimisation in power systems [26-29]. Here the algorithm is used for optimising PID coefficients of power system stabilizer.

As described in [23] The Firefly Photinus algorithm (FPA) is proposed based on two modifications in FA. Firstly, it introduces the incorporation of a mate list mechanism to solve problems of trapping into local optima and remember history of any situation. Secondly a new absorption parameter  $\sigma$ , is employed to change firefly coefficient  $\gamma$  with the time. The mate list will store the locations of fireflies with which previous mates were occurred to a certain level back. Comparing the brightness of each firefly the locations stored in the mate list will be avoided. In each iteration this list will be updated by incorporating the presently selected location by removing the oldest one.

This can be considered as a learning process for the selection of suitable mating partner based on a storied history. The forbidden mate list compels each firefly to select a new mate other than recently mated flies thus avoiding getting trapped at any location. The number of previous states to be stored in the mate list (size of mate list M) is depending upon the number of populations. It cannot be too small or too big. When it is too small, trapping into local optima may not be solved. When it is too big, the choice for movement will be limited. Figure 2 shows a typical mate list with M = 7

The firefly coefficient  $\gamma$  is a constant in conventional firefly algorithm. Instead taking such a constant value throughout the process in FPA, the coefficient is getting updated during the process moves on. An absorption parameter  $\rho$  is initialized for this purpose. Equation 3 describes the updating path. According to the value of  $\rho$ , the attractiveness will be varied in each iteration. By the introduction of mate list and new absorption coefficient a balance between exploitation and exploration can be achieved. Pseudo code for FPA is given in Figure 3.

$$\gamma^{t+1} = \rho \gamma^t \tag{3}$$

1. Objective function f(x) where  $x = (x_1, x_2, \dots, x_d)^T$ 

- 2. Generate initial population of fireflies  $x_i$  for i = 1, 2, ... n
- 3. Light intensity  $l_i$  at  $x_i$  is determined by  $f(x_i)$
- 4. Define light absorption coefficient  $\gamma$
- 5. while (t< max.generation)
- 6. For i = 1 : n all n fireflies
- 7. For j = 1 : n all n fireflies (inner loop)
- 8. If  $(l_i < l_j)$ , Move firefly *i* towards *j*; end if
- 9. Vary attractiveness with distance r via  $exp^{-\gamma r_{i,j}}$
- 10. Evaluate new solutions and update light intensity
- 11. end for j
- 12. end for i
- 13. Rank the firefly and find the best
- 14. End while

Figure 1. Pseudo code for firefly algorithm

M <sub>1</sub>	$x_i^1$						
M <sub>2</sub>	$x_i^2$	$x_i^1$					
M <sub>3</sub>	$x_i^3$	$x_i^2$	$x_i^1$				
	······						
M <sub>7</sub>	$x_i^7$	$x_i^6$	$x_i^5$	$x_i^4$	$x_i^3$	$x_i^2$	$x_i^1$
M <sub>8</sub>	$x_i^8$	$x_i^7$	$x_i^6$	$x_i^5$	$x_i^4$	$x_i^3$	$x_i^2$
	·····						
M <sub>t+1</sub>	$x_i^{t+1}$	$x_i^t$	$x_i^{t-1}$	$x_i^{t-2}$	$x_i^{t-3}$	$x_i^{t-4}$	$x_i^{t-5}$

### Figure 2. FPA mate list

Values of *M* and  $\rho$  are decided based on population size. In this study population size is taken as 40 like the population size taken by Waleed Alomoush et al and the values of *M* and  $\rho$  are taken as 7 and 0.95 respectively as reported in [23].

### **III. SYSTEM UNDER STUDY**

A SMIB power system is taken for the study and the schematic diagram is given Figure 4. Also the SIMULINK block diagram of test system is given in Figure 5. Here  $R_e$  and  $X_e$  are in order the transmission line resistance and reactance. The  $V_B$  and  $V_G$  are infinite bus voltage and terminal voltage of generator, respectively. The system response is observed with three conditions one with PIDPSS without tuning, second tuned with conventional firefly algorithm and third tuned with FPA. The third order generator model [30] and IEEE's Type 1 exciter are used for simulation. The system can be represented by Equations 4-7.

$$\dot{\omega} = \frac{1}{M} (T_m - T_e - T_e) \tag{4}$$

$$\dot{\delta} = \omega_b(\omega - 1) \tag{5}$$

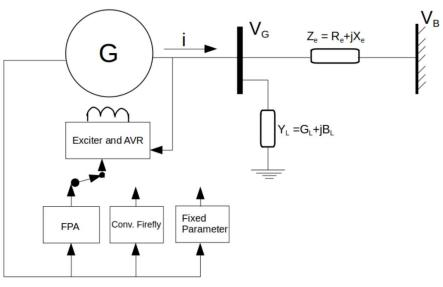
$$e_{q}^{'} = \frac{1}{T_{d0}} \left( E_{FD} - e_{q}^{'} - X_{d} - X_{d}^{'} \right)$$
(6)

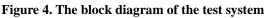
$$\dot{E_{FD}} = \frac{1}{T_A} \left( K_A \left( V_{ref} - V_t - U_{PSS} \right) - E_{FD} \right]$$
(7)

where

- δ : Rotor angle in rad,
- : Generator speed in rad/s, ω
- : Generator voltage in q-axis eq
- : Output voltage of Exciter.  $E_{FD}$
- $T_m$ : Mechanical Torque
- $T_e$ : Electrical Torque
- $T_d$ : Damping Torque
- : d axis synchronous reactance : d axis transient reactance
- $X_d X_d X_d V_t V_{ref}$
- : Terminal Voltage
- : Reference Voltage
- $U_{PSS}$ : PSS output
- $T_A$  $T'_{d0}$ : Exciter time constant
- : Generator time constant

#### Begin 1. Define the objective function f(x); 2. Initialize the firefly population $X = x_1, x_2, \dots, x_n$ ; 3. Define light absorption coefficient $\gamma$ ; 4. Define multiplier $\rho$ for varying $\gamma$ ; Initialize mate list {M}. 5. While (t<MaxGeneration) 6. 7. for each firefly $x_i$ in swarm do for each other firefly $x_j$ in the swarm do 8. light intensity $I_i$ at $x_i$ is determined by $f(x_i)$ ; 9. 10. if $I_j > I_j$ then and $(i \text{ mate } j) \notin M$ , Attractiveness varies with distance r via $e^{-\gamma r}$ 11. 12. Move firefly $x_i$ toward $x_j$ ; 13. Update mate list {M} 14. end if Evaluate new solutions and update light intensity 15. Update $\gamma$ by equation $\gamma(t + 1) = \rho \gamma(t)$ 16. 17. end 18. end 19. Rank the fireflies and find current best; 20. until termination criterion reached; 21. Rank the fireflies and return the best one. End Figure 3. Pseudo Code for FPA





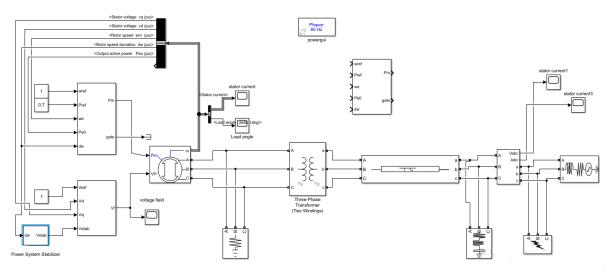


Figure 5. The SIMULINK block diagram of the SMIB system simulated for the study

### A. Objective Function

The purpose of the tuning algorithm is to obtain optimum values for proportional, Integral and Derivative parameters;  $K_p$ ,  $K_i$  and  $K_d$  of the PIDPSS. The power system stabilizer is used to provide an additional signal in phase with rotor oscillation so that to damp the oscillations. In order to achieve this signal normally rotor speed deviation is measured and fed back to the PSS as its input. Accelerating power, frequency deviation etc. are can be used for feeding back. A combination of these variables can also be used as input for PSS. In this study  $\Delta\omega$  the speed deviation is fed back as the single input. An objective function designed with the combination of rotor angle deviation, rotor speed deviation and power deviation as given in Equation 8 is used for tuning.

$$J = \int_0^t (\Delta \delta + 100\Delta \omega + 10\Delta P) dt \tag{8}$$

### **IV. RESULTS AND ANALYSIS**

00 MW, 13.8 KV Synchronous machine connected to the infinite bus with 10,000MVA, 230KV capacity is simulated for the study. Symmetrical loads are connected at two points to the system. 5MW load at generator terminal and 10MVA load between transformer and infinite bus. The transformer with rating 210MVA and 13.8KV/230KV is used in the simulation. A 3phase symmetrical fault with resistance 1m $\Omega$  is simulated for testing the response. SMIB system data given in Table 1, is same as in [22]. The Resistance of the transmission link  $R_e = 0$ , is taken to be zero for lossless condition. The reactance of transmission link is taken as,  $X_e = 0.4pu$ . The power output  $P_E$  is assumed at 0.8 per unit.

For the test, the symmetrical earth fault is applied to the system at 2m sec and cleared after 10 m sec. The parameters of PIDPSS is found out using conventional firefly algorithm as well as FPA, optimising the cost function *J* with the fault response. Optimum values of objective cost functions thus obtained with PIDPSS with fixed parameters and PIDPSS tuned with conventional and modified firefly algorithms are tabulated. Table 2 give the values of PIDPSS parameters and cost function. The time responses of rotor angle, rotor speed and power are also plotted. Figures 7, 8 and 9 show these responses, respectively. The blue, green and red plots represent time response with PIDPSS with fixed parameter, tuned with conventional firefly algorithm and tuned with FPA, respectively.

$X_d = 1.97pu$ $X_a = 1.9pu$	$T_{d0} = 6.84 pu$ $K_4 = 100$	$E_{FD}min = -5pu$ $E_{FD}max = 5pu$
$X'_d = 0.30pu$	$T_A = 0.2sec$	$\omega_0 = 2\pi X 50 rad/sec$

Table 1. SMIB power system data used for simulation

	Fixed Parameter	Tuned with Firefly	Tuned with FPA
K <sub>p</sub>	2	1.63	2.95
K <sub>i</sub>	0.1	0.84	2.31
K <sub>d</sub>	0.1	0.005	0.021
Objective Function	39.80	32.33	31,27

Table 2.	Values of parameters	of PIDPSS and objective	cost function with	different algorithms
----------	----------------------	-------------------------	--------------------	----------------------

From the above results the minimum value of objective cost function is minimum with FPA. Conventional firefly algorithm also reduces the cost function to a great extent. The time responses also show the same result. The responses are converging to steady state faster in conventional firefly as well as FPA for the rotor angle, rotor speed as well as the power delivered by the system. The best result is obtained with FPA. From this it can be inferred that tuning of PIDPSS with FPA is improving the stability limits of the power system.

## V. CONCLUSION

This work presents a new modification of firefly algorithm employing mate list and varying absorption coefficient inspired on the behaviour of Photinus Fireflies. The modified algorithm is employed for tuning of PIDPSS with SMIB power systems. The performance of FPA in tuning of PIDPSS is compared with conventional firefly algorithm. The test system comprising of SMIB power system with IEEE's Type 1 exciter is simulated using MATLAB and SIMULINK package and time responses for rotor angle, rotor speed and power delivered for systems employed PIDPSS with fixed parameters, PIDPSS tuned with Conventional firefly algorithm and PIDPSS tuned with FPA are analysed. The stability of the system found with systems employed firefly algorithm as well as FPA. PIDPSS tuned with FPA gives better results than conventional firefly. FPA also gives a better minimum for objective cost function.

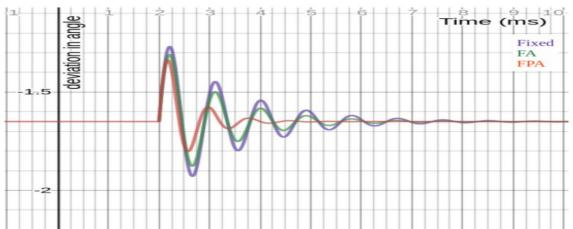


Figure 6. The time response plotted for Rotor angle with PIDPSS with fixed parameters , parameters tuned with firefly, parameters tuned with FPA .

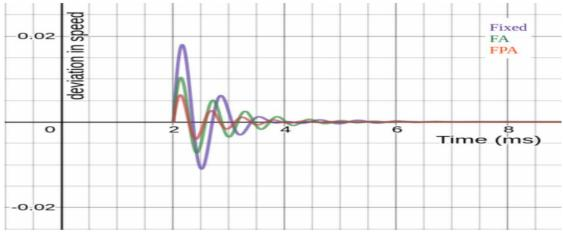


Figure 7. The time response plotted for Rotor speed with PIDPSS with fixed parameters, parameters tuned with firefly, parameters tuned with FPA.

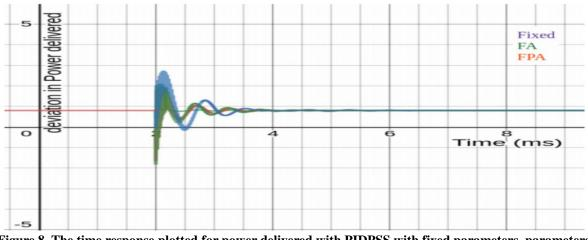


Figure 8. The time response plotted for power delivered with PIDPSS with fixed parameters parameters tuned with firefly, parameters tuned with FPA.

Conflict of interest: The Authors declare that there is no conflict of interest.

### REFERENCES

- E.V.Larsen, D.A.Swann, "Applying power system stabilizers", IEEE Trans. on Power Apparatus and Systems, 100, pp 3017-3046, 1981. https://doi.org/10.1109/TPAS.1981.316355
- [2]. Wai Kai Chen, The Electrical Engineering Handbook, Academic Press, 2005, ISBN 978-0-12-170960-0
- [3]. Bikash pal and Balarko Chaudhuri, Springer Science and Business Media Inc, New York USA, 2005, ISBN 978-0387-25949-9
- [4]. James J. Q. Yu, D. J. Hill, A. Y. S. Lam, J. Gu and V. O. K. Li, "Intelligent Time-Adaptive Transient Stability Assessment System", IEEE Transactions on Power Systems 33 (1), pp 1049-1058, 2018, https://doi.org/10.1109/TPWRS.2017.2707501
- [5] Demello, Francisco P. and Concordia, Charles, "Concepts of Synchronous Machine Stability as Affected by Excitation Control", IEEE Transactions on Power Apparatus and Systems. PAS, 88 (4) pp 316-329, 1969 https://doi.org/10.1109/TPAS.1969.292452
- [6]. Eke I., Taplamacioglu M. C., Koca Arslan I., "Power System Stabilizer Design for Rotor angle stability", International Journal of Engineering Research and Development, 3 (2) 1011
- [7]. Aniruddha Datta, Ming-tzu Ho and Shankar P Bhattacharyya, Structure and Synthesis of PID Controllers, Springer-Verlag Lon-don Ltd, UK, 2000 ISBN 978-1-4471-3651-4
- [8]. G. Y. R. Vikhram and S. Latha, "Design of power system stabilizer for power system damping improvement using optimization based linear control design", IEEE International Conference on Power Electronics, Drives and Energy Systems (PEDES), Bengaluru, Dec. 16-19-2012, pp. 1-6, https://doi.org/10.1109/PEDES.2012.6484457
- Mukherjee, V., Ghoshal, SP., "Intelligent particle swarm optimized fuzzy PID controller for AVR system", Electrical Power System Res; 77 pp 1689-98, 2007 https://doi.org/10.1016/j.epsr.2006.12.004
- [10]. T. Hussein, A. L. Elshafei, A. Bahgat, "Design of hierarchical fuzzy logic PSS for a multimachine power system", Proceedings of the 15th Mediterranean conference on control & automation, july 27-29-2007, Athens - Greece. https://doi.org/10.1109/MED.2007.4433681
- [11]. Soliman, M., Elshafei A.L., Bendary, F., Mansour, W. LML, "Static output-feedback design of fuzzy Sower System Stabilizers", Expert System Appl, 36 pp 6817-25,2009 https://doi.org/10.1016/j.eswa.2008.08.018
- [12]. Bhati, PS., Gupta, R., "Robust fuzzy logic power system stabilizer based on evolution and learning", Int J Electrical Power Energy System, 53 pp 357-66, 2013 https://doi.org/10.1016/j.ijepes.2013.05.014
- [13]. Saoudi, K, Harmas, MN., "Enhanced design of an indirect adaptive fuzzy sliding mode power system stabilizer for multi-machine power systems", Int. J. Electrical Power Energy System; 54 pp 425-31,2014 https://doi.org/10.1016/j.ijepes.2013.07.034
- [14]. Khaled Eltag, Muhammad Shamrooz Aslam, Rizwan Ullah, "Dynamic Stability Enhancement Using Fuzzy PID Control Technology for Power System", International Journal of Control, Automation and Systems, 17(1) pp 234-242, 2019 https://doi.org/10.1007/s12555-018-0109-7
- [15]. Ramirez, JM., Correa, RE., Hernández, DC., "A strategy to simultaneously tune power system stabilizers", Int J. Electrical Power Energy System; 43 pp 818-29, 2012 https://doi.org/10.1016/j.ijepes.2012.06.025
- [16]. Nechadi, E., Harmas, MN., Hamzaoui, A., Essounbouli, N., "A new robust adaptive fuzzy sliding mode power system stabilizer". Int J Electr Power Energy Sys; 42 pp 1-7, 2012 https://doi.org/10.1016/j.ijepes.2012.03.032
- [17]. Ghasemi, A., Shayeghi, H., Alkhatib, H., "Robust design of multi-machine power system stabilizers using fuzzy gravitational search algorithm". Int J. Electrical Power Energy System; 51 pp 190-200, 2013 https://doi.org/10.1016/j.ijepes.2013.02.022
- [18]. Chaturvedi, DK., Malik, OP., "Neurofuzzy power system stabilizer". IEEE Trans Energy Conversion, 23 pp 887-94, 2008 https://doi.org/10.1109/TEC.2008.918633
- [19]. Awadallah, MA., Soliman, HM., "A neuro-fuzzy adaptive power system stabilizer using genetic algorithms". Electr Power Compon Syst., 37 pp 158-73, 2009, https://doi.org/10.1080/15325000802388740
- [20]. Radaideh, SM., Nejdawi, IM., Mushtaha, MH., "Design of power system stabilizers using two level fuzzy and adaptive neuro-fuzzy inference systems". Int J Electr Power Energy System, 35 pp 47-56, 2012 https://doi.org/10.1016/j.ijepes.2011.08.022
- [21]. V. Ravi and K. Duraiswamy, "Effective optimization technique for power system stabilization using Artificial Bee Colony", International Conference on Computer Communication and Informatics, Coimbatore, Jan. 10-12-2012, pp. 1-6, 10.1109/ICCCI.2012.6158890. https://doi.org/10.1109/ICCCI.2012.6158890
- [22]. Zakirhussain Farhad, Ibrahim EKE, Suleyman Sungur Tezcan, Shah Jahan S., "A Robust PID Power System Stabilizer Design of Single Machine Infinite Bus System using Firefly Algorithm". Journal of Science, Gazi University, 31(1) pp 155-172,2018 https://pdfs.semanticscholar.org/859e/8e9e2e7452f18d00ff359448ee3c013d00aa.pdf

- [23]. Waleed Alomoush, Khairuddin Omar, Ayat Alrosan, Yazan M. Alomari, Dheeb Albashish and Ammar Almomani. "Firefly photinus search algorithm", Journal of King Saud University – Computer and Information Sciences, 32 pp 599–607 https://doi.org/10.1016/j.jksuci.2018.06.010
- [24]. Yang, X. S., Nature-Inspired Metaheuristic Algorithms. Luniver Press 2008, IBSN 978-1-905986-10-1
- [25]. Xin-She Yang, Zhihua Cui, RenbianXiao, Amir Hossein Gandomi and Mehmet Karamanoglu, Swarm Intelligence and Bio-Inspired Computation Theory and Applications, Elsevier, London, UK, 2013, ISBN 0124051774, 9780124051775, https://books.google.co.in/books?id=J0VcBQxtcwsC
- [26]. D. K. Sambariya, R. Prasad and D. Birla, "Design and performance analysis of PID based controller for SMIB power system using Firefly algorithm," 2nd International Conference on Recent Advances in Engineering & Computational Sciences (RAECS), Chandigarh, Dec. 21-25-2015, pp. 1-8, https://doi.org/10.1109/RAECS.2015.7453394
- [27]. D. K. Sambariya and G. Arvind, "Reduced order modelling of SMIB Power System using Stability equation method and Firefly Algorithm", IEEE 6th International Conference on Power Systems (ICPS), New Delhi, March 4-6-2016, pp. 1-6, https://doi.org/10.1109/ICPES.2016.7584100
- [28]. Setiadi, H and Jones, KO.," Power system design using firefly algorithm for dynamic stability enhancement", Indonesian Journal of Electrical Engineering and Computer Science, 1 (3). pp. 446-455. 2016, ISSN 2502-4752, https://doi.org/10.11591/ijeecs.v1.i3.pp446-455
- [29]. Teguh Aryo Nugroho, Rahmat Septian Wijanarko and Herlambang Setiadi, "Coordination of blade pitch controller and battery energy storage using firefly algorithm for frequency stabilization in wind power systems", TELKOMNIKA, 17(2), pp.1014~1022, 2019, https://doi.org/10.12928/telkomnika.v17i2.9162
- [30]. Kundur P., Power System Stability and Control, McGraw-Hill, New York. 1994 ISBN 10: 0070635153 ISBN 13: 9780070635159

M G Suresh Kumar, et. al." Tuning of PIDPSS employing Firefly Photinus Algorithm." *Quest Journals Journal of Software Engineering And Simulation*, Vol. 06, No. 02, 2020, Pp. 12-19.

\_\_\_\_\_